CROUSE-HINDS SERIES

Ex II Signalling Hooter mHG 11

High-volume signalling device for applications in zones 1, 2, 21 and 22



Overview

The mHG 11 Ex Signalling Hooter is designed for warning purposes in potentially explosive areas of zones 1, 2,21 and 22.

The hooter is available with the common supply voltages and produces a sound level of approx. 108 dB(A).

The device is driven by a powerful, non-polarized electromagnet with an adjustable tappet that hits the membrane 100 to 120 times per second. The DC version additionally comprises an electronic circuit breaker.

Features

- Ingress protection IP 66
- Protection class I
- Protection type: II 2 G Ex e mb IICT5 Gb
 II 2 G Ex e mb IICT4 Gb
 II 2 D Ex tb IIICT90°C Db
- Volume: approx. 108 dB(A)
- Cable gland M20 x 1.5





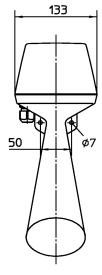
Certification

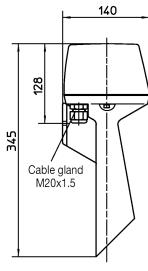
General arrangement drawing (all dimensions in mm)

Protection type	II 2 G Ex e mb IIC T5 Gb	
•	II 2 G Ex e mb IIC T4 Gb	
	II 2 D Ex tb IIIC T90°C Db	

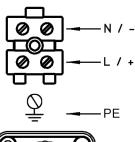
-				-						
`	p	Ω	\sim 1	ŤΙ	\sim	а	Ť١	റ	r	١
_	יש	_	•			u	u	v		٠.

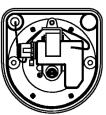
Specifications					
Housing	Seawater-resistant aluminium, weatherproof varnish				
Colour	Grey				
Ingress protection	IP 66 according to IEC 60529				
Protection class					
Cable gland	M20 x 1.5				
Connection terminals	Terminal capacity 2.5 mm ²				
Operating conditions	Indoors and outdoors				
Operating position	Horn mouth facing downward				
Duty cycle	ED 75 %				
Volume	Approx. 108 dB(A), in 1 m distance				
Temperature range					
Operation	T4, AC/DC model: -55 °C to +70 °C T5, DC model: -55 °C to +60 °C AC model: -55 °C to +50 °C				
Storage	-60 °C to +80 °C				
Weight	Approx. 2 kg				











Ordering data

Туре	Designation	Temperature class	Input voltage	Tolerance	Current consumption	ArtNo.*
mHG 11	Signalling Hooter with cable gland	T4	24 VDC	+10 %/-15 %	0.3 A	FHF 401 050 111 210
mHG 11	Signalling Hooter with cable gland	T4	230 VAC	+10 %/-15 %	0.07 A	FHF 401 050 111 207
mHG 11	Signalling Hooter with cable gland	T5	24 VDC	+10 %/-15 %	0.3 A	FHF 401 060 111 210
mHG 11	Signalling Hooter with cable gland	T5	230 VAC	+10 %/-15 %	0.07 A	FHF 401 060 111 207

 $[\]hbox{* These models are certified according to ATEX IECEx. INMETRO versions are available on request.}$



FHF Funke + Huster Fernsig GmbH Gewerbeallee 15-19 D-45478 Mülheim an der Ruhr Phone +49-208-82 68-0 Telefax +49-208-82 68-286 http://www.fhf.de E-mail: info@fhf.de

© 2017 Eaton All rights reserved. Publication No. DSFH047EN/A August 2017 Eaton is a registered trademark.

All other trademarks are property of their respective owners.